Accelerating Progress: English

Sample learner resources (available via the e-portfolio system)



Accelerating Progress: English Challenge walk-through 1A1

Write definitions

- Find 20 words you use in written work
- Look up and write down the definition of the words
- Find words with the same meaning (synonyms)
- Write sentences with that use the synonyms



Task 1: Find 20 words you use in written work

Choose words from other work you have completed, you're looking for words that describe things or explain what something is.

Examples:

- good
- interesting
- very



Task 2: Look up definitions and write an example sentence using the word

You could use the internet, or maybe give the screen a rest and use a dictionary!

For example, good:

1. To be desired of or approved of.

"it's good that he's back to his old self"

"a good quality of life"

This is an example of a sentence containing the word

2. Having the required qualities; of high standard.

"a good restaurant"

"his marks are just not good enough"

Most words have several meanings, try and collect them all



Task 3: For each word find a synonym and write a sentence using that word instead

Good: There are many synonyms for this word and they will change according to the definition you think about

1. To be desired of or approved of.

"it's good that he's back to his old self"

"a good quality of life"

This was our first definition

These are synonyms of good, you could use a thesaurus

approving, commendatory, commending, praising, complimentary, flattering, glowing, appreciative, enthusiastic

They won't all work in every sentence that contains 'good' You may have to change the tense of these words to make them work in the sentence

You may have to change the sentence a little to make the word work

'I commend the fact that he's back to his old self' 'it's commendable that he's back to his old self' 'It's praiseworthy that he has returned to health'



Accelerating Progress: English Planning your resources





Accelerating Progress: English

Words tracker



Name:		Challenge ref. 1B1
Title of the text:		

Tip: can you see any patterns in these words? Are they similar to other words or do they have beginnings or endings you recognise? Tip: you are increasing your vocabulary, so make sure you practise using the words as this is how they will enter your vocabulary.

Words that you have discovered	What does this word mean? Remember to include all of the possible meanings	Give an example of the word used in a sentence

Accelerating Progress: English Comparison essay plan with guidance: challenge



Name

Challenge ref. 2B2

Tip: a great essay is one where you take your reader through your ideas and they can clearly understand how the ideas lead on from each other. This means they are more likely to agree with your conclusion!

Introduction What are you comparing? • What is the main argument that you are trying to make? • What is it that you are going to compare, or explore? Link How do you link into your first point? What is the most impor-What is your first point, or most important thing that you have tant element to start with? found out? • What examples can you give for **each** format? What interesting comparisons or links can you make in these examples? Link What analysis have you done of these ideas? How do you link this point into your next point? What is your **next point**, or thing that you have found out? What examples can you give for each format? • What interesting comparisons or links can you make in these examples? What analysis have you done of these ideas? Link How do you link this point into your next point? What is your **next point**, or thing that you have found out? • What examples can you give for each format? • What interesting comparisons or links can you make in these examples? • What analysis have you done of these ideas? Link How do you go from this point into your conclusion? Conclusion What is your conclusion? • Look at all the links that you have made on the right. Summarise the way that the argument has moved on in these boxes and make the links clear again. Use these ideas to

come to a final clear conclusion for your piece of writing.

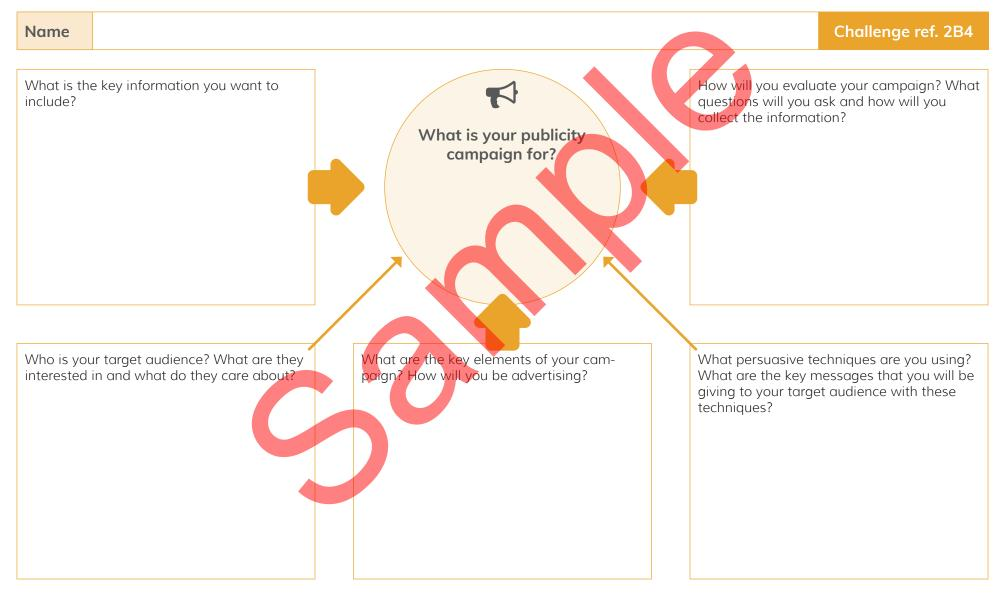
Accelerating Progress: English Instructional video storyboard



Name			Challenge ref. 2B3
Explain the	e scene:	Explain the scene:	
	e key instruction and how will you a it to your audience?	What is the key instruent emphasise it to your o	action and how will you audience?
Explain the	e scene:	Explain the scene:	
What is the emphasise	e key instruction and how will you e it to your audience?	What is the key instrue emphasise it to your o	action and how will you audience?

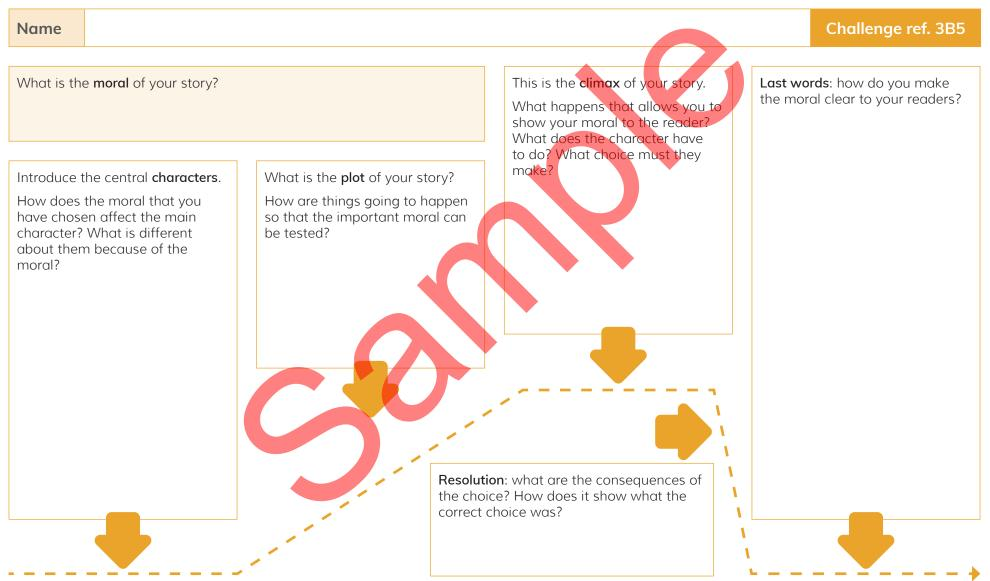
Accelerating Progress: English Publicity campaign plan





Accelerating Progress: English Story plan





Accelerating Progress: English

Session plan



Name:		

Challenge ref. 4B2

Session number:	
Main issues to discuss:	Resources or research around the issue:

Part of the session and timing	Session leader actions	Participant actions
Starter How will you introduce the topic? What research will you use?		
Discussion What are the key concerns or questions that you expect to come up?		
Development What ideas came up? How has your opinion changed?		
Plenary Summarise the discussion.		

Accelerating Progress: English Challenge walk-through 5BS

Understanding structure and suspense

- Read a novel
- Keep a record for each chapter
- Write a report about the book



Task 1: Read a novel

Choose a book you haven't read before, but that interests you.

Think about the length of the book, and how long it will take you to read before making your final choice.



Task 2: Keep a record for each chapter

Use this self explanatory reading log and record the appropriate information at the end of each chapter

Name:				Challenge ref. 5B3	
Text title:		Author:		Page numbers:	
Chapter number and title: Key characters from this chapter:		Key themes from this chapter: Summarise what the chapter is about here			
Key plot points from this chapter	Things you have learned about key characters	What mysteries have been established in this chapter?	What are your predictions for the next chapter?	Key quotes	
This is the nain sequence f events in the chapter	5	What questions do you have in your mind about what will happen next?	What do you think will happen next?	You need quotes that give you the ideas you have captured	

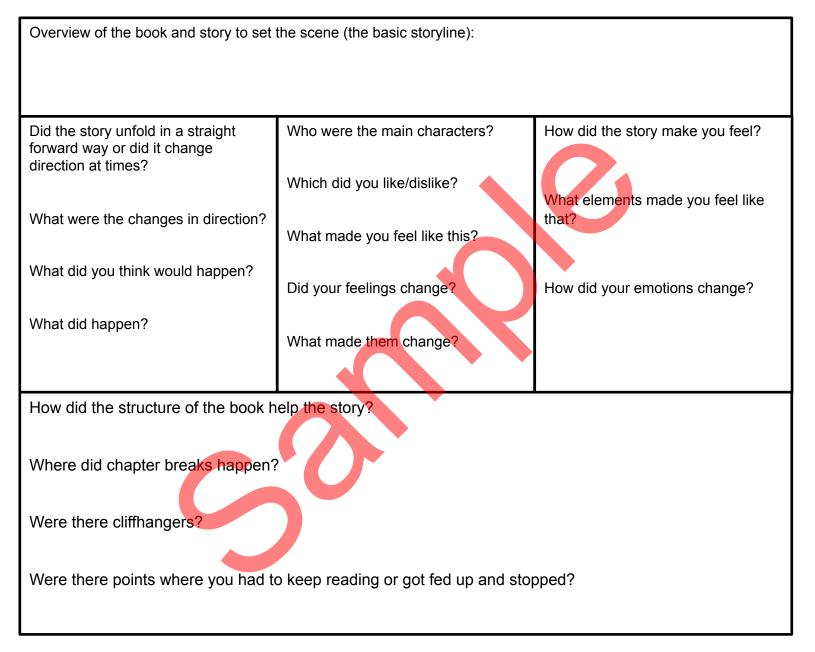


Task 3: Write a report about the book

The frame on the next slide should help you structure your report.

- Use quotes and references from your book to back up your points
- Don't assume the structure was good you may have found it difficult to read







Accelerating Progress: English

Reading log



Name:				Challenge ref. 5B3
Text title:		Author:		Page numbers:
Chapter number and title:		Key themes from this chapter:		
Key characters from this chap	oter:			
Key plot points from this chapter	Things you have learned about key characters	What mysteries have been established in this chapter?	What are your predictions for the next chapter?	Key quotes