

# Raising Aspirations Being Independent

\*\* ASDAN

Name:

#### Contents

Welcome	2
Record boxes	3
Tutor/mentor notes	4
Record of activities	5
Activities	. 0
Section 1: Personal information	6
Section 2: Jobs I do at home	8
Section 3: Using kitchen appliances	10
Section 4: Making a drink or snack	12
Section 5: Using technology	14
Section 6: Dangers	16
My skills and My challenge	18
Space for notes	20

#### Welcome

You are starting a Raising Aspirations module called

#### Being Independent

While doing the activities you will be asked to:

- listen
- say
- show
- write

You can say things by talking or signing or by using any other means to let someone know what you want to do.

You can record things by using a photograph, writing, by telling someone else so that they can write it for you, or by using any other means to show what you have done.

As you do the activities you will collect evidence such as photographs, drawings, digital recordings, CDs and other things to show how you have completed the activities.

As you complete each section, you or your mentor can tick the boxes alongside the activities and the corresponding box on the **Record of activities** (page 5).

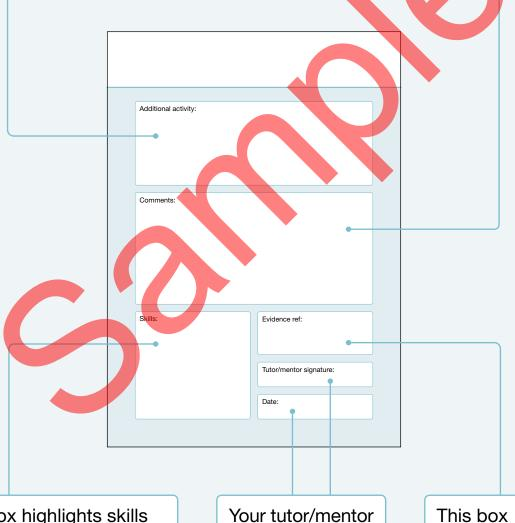
When you have finished this module, remember to complete the **My skills** and **My challenge** pages at the end of the book.

#### Record boxes

At the end of each section you will find a page of record boxes:

Your tutor/mentor can use this box to write an extra activity for you to do. It might be an activity to practise the skills you have developed or an extension activity.

This box can be used in any way to show your achievements. It might also show what you need to work on next.



This box highlights skills you have used well. For example: communication, numeracy, using ICT, teamwork, coping with problems, learning.

Your tutor/mentor will sign and date these boxes when all the other boxes have been filled in.

This box shows where the work is filed in your ring binder (or elsewhere).

# Section 1: Personal information

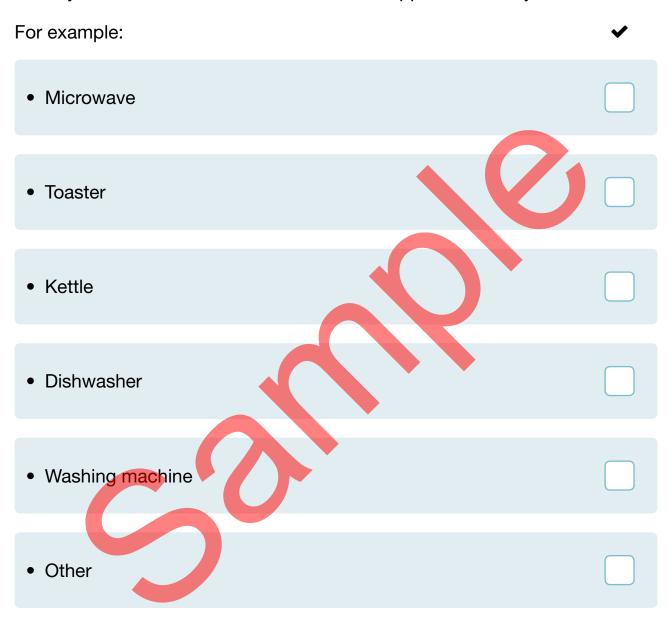
Show personal information about yourself. For example: Gender Full name • Hair colour Age/date of birth • Height Address • Telephone number Weight Email address • Shoe size Other

# Section 1: Personal information

Additional activity:	
Comments:	
Skills:	Evidence ref:
	Tutor/mentor signature:
	Date:

#### Section 3: Using kitchen appliances

Show you know how to use different kitchen appliances safely.



### Section 3: Using kitchen appliances

Additional activity:	
Comments:	
Skills:	Evidence ref:
	Tutor/mentor signature:
	Date:

## Section 6: Dangers

Show you know about thi	ngs that can	harm you.	
For example:			✓
• Smoking		• Drugs	
<ul><li>Alcohol</li></ul>		Medicines	
• Other			
Show possible dangers in	different are	as of the home.	
For example:			•
Tor example.			•
• Kitchen	O		
Bathroom			
• Garden			
• Other			

## Section 6: Dangers

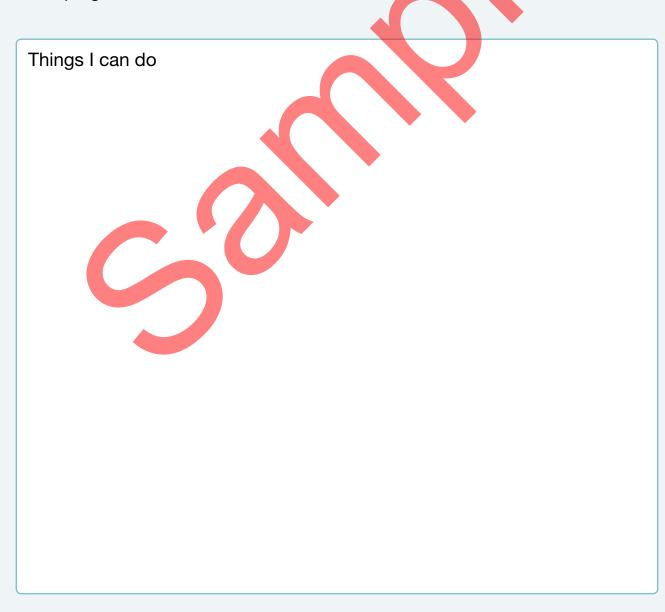
Additional activity:	
Comments:	
Skills:	Evidence ref:
	Tutor/mentor signature:
	Date:

#### Being Independent: My skills

This section is for you to share the things you have done well while completing this module.

#### For example:

- helping around the house
- shopping
- cooking
- using a computer
- keeping safe



#### Notes

